Bergio International, Inc. Form 10-Q May 13, 2016

UNITED STATES SECURITIES AND EXCHANGE COMMISSION WASHINGTON, D.C. 20549

FORM 10-Q

[X] QUARTERLY REPORT PURSUANT TO SECTION 13 OR 15(d) OF THE SECURITIES EXCHANGE ACT OF 1934

For the quarterly period ended: March 31, 2016

[] TRANSITION REPORT PURSUANT TO SECTION 13 OR 15(d) OF THE SECURITIES EXCHANGE ACT OF 1934

Commission File Number: 333-150029

BERGIO INTERNATIONAL, INC.

(Exact name of registrant as specified in its charter)

<u>Delaware</u>
(State or other jurisdiction of (I.R.S. Employer

incorporation or organization) Identification No.)

12 Daniel Road E.

Fairfield, N.J 07004

(Address of principal executive offices)

(973) 227-3230

(Registrant s telephone number, including area code)

	r the registrant (1) has filed all re 34 during the past 12 months, and		
any, every Interactive Data F	er the registrant has submitted earlie required to be submitted ang the preceding 12 months (or Yes [X] No []	and posted pursuant to Rule	405 of Regulation S-T
•	er the registrant is a large accel ompany. See the definitions of b-2 of the Exchange Act:		er, or a non-accelerated ccelerated filer and smaller
Large accelerated filer	[]	Accelerated filer	[]
Non-accelerated filer	[]	Smaller reporting company	[X]
Indicate by check mark whether [] No [X]	r the registrant is a shell compan	y (as defined in Rule 12b-2 of	the Exchange Act). Yes
As of May 12, 2016, there were	e 108,642,787 shares outstanding	g of the registrant s common so	tock.

TABLE OF CONTENTS

PART I - FINANCIAL INFORMATION	3
Item 1. Financial Statements	3
Item 2. Management s Discussion and Analysis of Financial Condition and Results of Operations	15
Item 3. Quantitative and Qualitative Disclosures about Market Risk	20
Item 4. Controls and Procedures	20
PART II - OTHER INFORMATION	22
Item 1. Legal Proceedings.	22
Item 1A. Risk Factors.	22
Item 2. Unregistered Sales of Equity Securities and Use of Proceeds.	22
Item 3. Defaults upon Senior Securities.	22
Item 4. Mine Safety Disclosure.	22
Item 5. Other Information.	23
Item 6. Exhibits.	23
<u>SIGNATURES</u>	24



PART I - FINANCIAL INFORMATION

Item 1. Financial Statements

BERGIO INTERNATIONAL, INC.

CONSOLIDATED BALANCE SHEETS (UNAUDITED)

A CCETC.			March	31, 2016	Decembe	er 31, 2015
ASSETS:	Current assets:					
		Cash Accounts receivable, net of allowance for doubtful	\$	-	\$	2,893
		accounts of \$98,819 at March 31, 2016 and				
		December 31, 2015		126,122		51,100
		Inventories		1,327,964		1,416,401
		Deferred financing costs		-		375
		Total current assets		1,454,086		1,470,769
	Property and eq	uipment, net		713,711		748,087
	Other assets:					
		Investment in unconsolidated affiliate		5,828		5,828
		Total other assets		5,828		5,828
	Total assets		\$	2,173,625	\$	2,224,684
LIABILIT	IES AND STOCH Current Liabiliti	KHOLDERS EQUITY:				
		Accounts payable and accrued				
		liabilities	\$	517,031	\$	429,578
		Bank lines of credit, net Convertible debt, net of discount of \$5,727 and \$9,489 at		349,163		340,622
		March 31, 2016 and December 31,				
		2015, respectively		643,891		644,592
				246,866		253,073
						5

Edgar Filing: Bergio International, Inc. - Form 10-Q

Advances from Principal Executive Officer and

accrued	interest

Derivative liability	157,993	189,019
Total current liabilities	1,914,944	1,856,884
Total Liabilities	1.914.944	1.856.884

Commitments and contingencies

Stockholders' equity

Series A preferred stock - \$0.00001 par value, 51 Shares

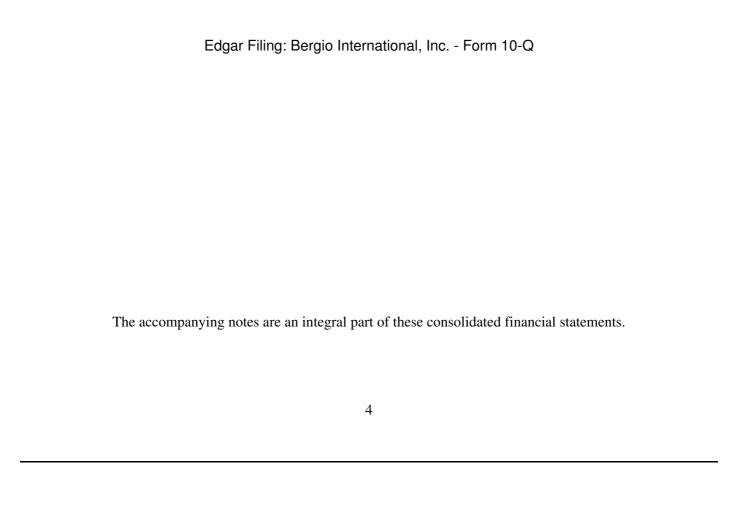
Authorized, 51 and 51 shares issued and outstanding Common stock, \$0.00001 par value;
6,000,000,000

shares authorized, 99,771,249 and 69,272,518 issued and outstanding 995 691 Additional paid-in capital 7,449,671 7,445,512 Accumulated deficit (7,335,356)(7,246,263)199,940 Total stockholders' equity 115,310 Non-controlling interest in R.S. Fisher, Inc. 143,371 167,860 Total equity 367,800 258,681 Total liabilities and stockholders' equity \$ \$ 2,173,625 2,224,684

The accompanying notes are an integral part of these consolidated financial statements.

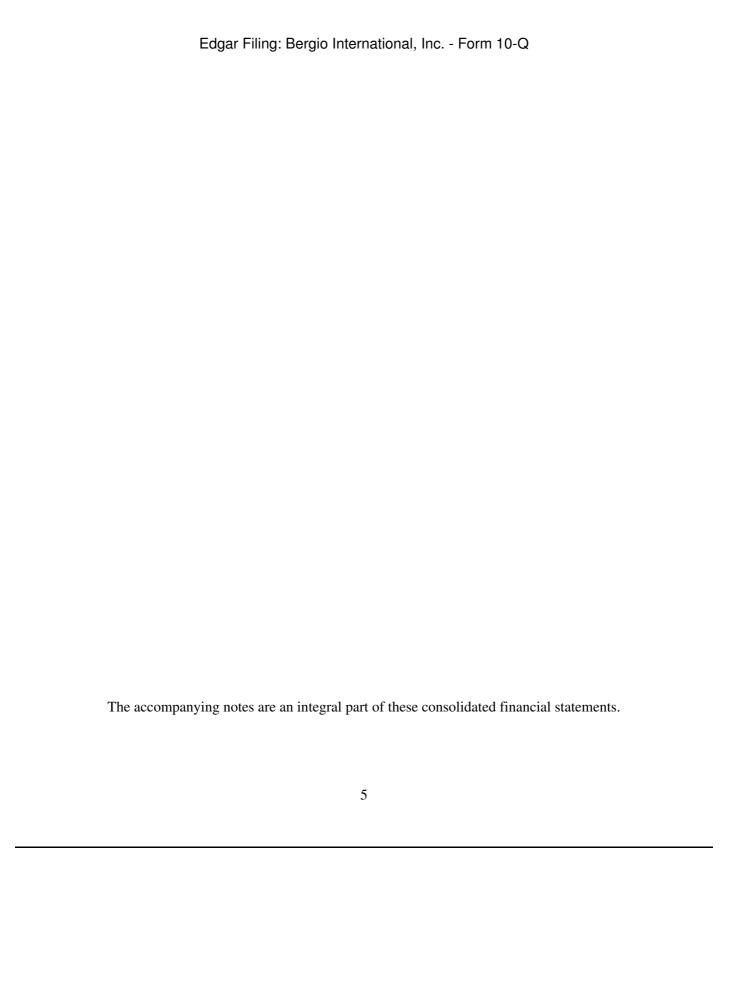
CONSOLIDATED STATEMENTS OF OPERATIONS (UNAUDITED)

	Three Months Ended March 31, 2016 2015				
Sales, net	\$	255,130	\$	264,136	
Cost of sales		145,234		108,647	
Gross profit		109,896		155,489	
Operating expenses:					
Selling, general and administrative expenses		216,567		152,242	
Total operating expenses		216,567		152,242	
Income (loss) from operations		(106,671)		3,247	
Other income (expense)					
Other income		-		1,299	
Interest expense		(33,800)		(17,873)	
Derivative expense		-		-	
Amortization of debt discount		(3,762)		(15,819)	
Change in fair value of derivative		26,864		27,902	
Gain on extinguishment of debt		4,162		-	
Amortization of deferred financing costs		(375)		(1,378)	
Total other income (expense)		(6,911)		(5,869)	
Loss before provision for income taxes		(113,582)		(2,622)	
Provision for income taxes		-		-	
Net loss		(113,582)		(2,622)	
Net loss attributable to the non-controlling					
interest in R.S. Fisher, Inc.		(24,489)		-	
Net loss attributable to Bergio International, Inc.	\$	(89,093)	\$		
Net loss per common share - basic and diluted	\$	(0.00)	\$	(0.00)	
Weighted average common shares outstanding:					
Basic and Diluted		84,071,440		8,269,847	



CONSOLIDATED STATEMENT OF CHANGES IN STOCKHOLDER S EQUITY (UNAUDITED) AS OF MARCH 31, 2016

				Non-			
			Additional		controlling	Total	
	Common Shares	Stock Amount	Paid in Capital	Accumulated Deficit	interest in R.S. Fisher	Stockholders Deficit	
Balance at January 1, 2015	7,398,736	\$ 74	\$ 7,178,296	\$(6,089,383)	\$ -	\$ 1,088,987	
Issuance of stock for debt							
conversion Intrinsic value associated with	61,873,782	617	53,077	-	-	53,694	
convertible note To record interest in R.S. Fisher Net loss	- - -	- - -	36,000 178,139	- (4.4.7.6.000)	171,153 (3,293)	· · · · · · · · · · · · · · · · · · ·	
Balance at December 31, 2015	69,272,518	691	7,445,512	(7,246,263)	167,860	367,800	
Issuance of stock for debt							
conversion Net loss	30,498,731	304	4,159 -	(89,093)	(24,489)	4,463 (113,582)	
Balance at March 31, 2016	99,771,249	\$ 995	\$ 7,449,671	\$(7,335,356)	\$ 143,371	\$ 258,681	
Preferred Stock							
Balance at January 1, 2015		Shares	51	Amount \$	-		
Balance at December 31, 2015			51	\$	-		
Balance at March 31, 2016			51	\$	-		



${\bf CONSOLIDATED\ STATEMENTS\ OF\ CASH\ FLOWS\ (UNAUDITED)}$

	7 20	Three Months End 16	nded March 31, 2015	
Operating activities:				
Net loss	\$	(89,093)	\$	(2,622)
Adjustments to reconcile net loss to net cash used in				
operating activities:				
Non-controlling interest		(24,489)		-
Depreciation and amortization		36,126		25,452
Amortization of debt discount and deferred financing costs		4,137		15,819
Interest expense associated with conversions		-		1,897
Gain on extinguishment of debt		(4,162)		-
Change in fair value of derivative liabilities		(26,864)		(27,902)
Provision for bad debts		-		(7,422)
Changes in operating assets and liabilities:				
(Increase) decrease in:				
Accounts receivable		(75,022)		(214,099)
Inventory		88,437		53,233
Prepaid expenses		-		(15,000)
Increase (decrease) in:				
Accounts payable and accrued liabilities		87,453		25,664
Net cash used in operating activities		(3,477)		(144,980)
Investing activities:				
Capital expenditures		(1,750)		(17,885)
Net used in investing activities		(1,750)		(17,885)
Financing activities:				
Advances of bank lines of credit, net		8,541		94,584
Proceeds from convertible debt		-		80,000
Advances from (payments to) Principal Executive Officer,				
net		(6,207)		38,809
Deferred offering costs		-		1,378
Net cash provided by financing activities		2,334		214,771
Net change in cash		(2,893)		51,906
Cash - beginning of periods		2,893		3,259
Cash - end of periods	\$	-0-	\$	55,163

Cash paid for interest Cash paid for income taxes	\$ \$	2,578	\$ \$	12,168
Supplemental disclosure of non-cash investing and financing activities:				
Issuance of common stock for convertible debt and accrued interest	\$	4,463	\$	12,168

The accompanying notes are an integral part of these consolidated financial statements.

Notes to Consolidated Financial Statements (unaudited)

Note 1 - Nature of Operations and Basis of Presentation

Bergio International, Inc. (the Company) was incorporated in the State of Delaware on July 24, 2007 under the name Alba Mineral Exploration, Inc. On October 21, 2009, as a result of a Share Exchange Agreement, the corporate name was changed to Bergio International, Inc. Effective July 15, 2013, the Company amended its Certificate of Incorporation to increase the Company s authorized capital from 1,500,000,000 common shares to 3,000,000,000 common shares of stock. On February 26, 2014, the Company filed a Certificate of Amendment of Certificate of Incorporation with the Secretary of State of the State of Delaware to increase the number of authorized shares of capital stock of the Company to 6,000,000,000 shares. On April 3, 2014, the Company filed a Certificate of Amendment of Certificate of Incorporation with the Secretary of State of the State of Delaware to reduce the par value of all shares of common stock and preferred stock from \$0.001 to \$0.00001 per share. Effective on October 14, 2014, the Company filed a Certificate of Amendment of Certificate of Incorporation to effectuate a 1-for-1,000 reverse stock split of the Company s common stock. All share and per share data has been adjusted to reflect such stock splits and change in par value. The Company is engaged in the product design, manufacturing, distribution of fine jewelry primarily in the United States and is headquartered in Fairfield, New Jersey. The Company experiences significant seasonal volatility. The first two quarters of the year typically represent 15% - 35% of annual sales, and the remaining two quarters represent the remaining portion of annual sales.

Crown Luxe, Inc., a wholly-owned subsidiary, was incorporated in the State of Delaware on March 5, 2014, to operate the Company s first retail store which was opened in Bergen County, New Jersey in the fourth quarter of 2014. It is our intent to provide another area for growth by establishing a retail outlet for the Company s products.

On June 1, 2015, the Company acquired a 51% interest in R.S. Fisher, Inc., a Delaware corporation (R.S. Fisher), in exchange for funding the company s operations. The minority shareholder contributed jewelry molds and inventory valued at \$349,292.

In the opinion of management, the accompanying unaudited consolidated financial statements contain all adjustments necessary to present fairly the financial position of the Company as of March 31, 2016, the results of operations for the three months ended March 31, 2016 and 2015, and statements of cash flows for the three months ended March 31, 2016 and 2015. These results are not necessarily indicative of the results to be expected for the full year. The financial statements have been prepared in accordance with the requirements of Form 10-Q and consequently do not include disclosures normally made in an Annual Report on Form 10-K. The December 31, 2015 balance sheet included herein was derived from the audited financial statements included in the Company s Annual Report on Form

10-K as of that date. Accordingly, the financial statements included herein should be reviewed in conjunction with the financial statements and notes thereto included in the Company s Annual Report on Form 10-K for the fiscal year ended December 31, 2015, as filed with the Securities and Exchange Commission (SEC) on March 30, 2016 (the Annual Report).

Note 2 - Summary of Significant Accounting Policies

Principles of Consolidation

The consolidated financial statements have been prepared in accordance with accounting principles generally accepted in the United States, and include the Company and its wholly-owned subsidiary. All significant inter-company accounts and transactions have been eliminated.

During the three months ended March 31, 2016, there have been no other material changes in the Company s significant accounting policies to those previously disclosed in the Company s Annual Report.

The Company evaluated subsequent events, which are events or transactions that occurred after March 31, 2016 through the issuance of the accompanying financial statements.

7

BERGIO INTERNATIONAL, INC.

Notes to Consolidated Financial Statements (unaudited)

Note 2 - Summary of Significant Accounting Policies (continued)

Non-controlling Interest

Non-controlling interest represents third party ownership in the net assets of our consolidated subsidiaries. For financial reporting purposes, the assets and liabilities of our majority owned subsidiaries are consolidated with those of our own, with any third party investor s interest shown as non-controlling interest.

On June 1, 2015, the Company acquired a 51% interest in R.S. Fisher, in exchange for funding the company s operations. The minority holder contributed jewelry molds and inventory valued at \$349,292.

Note 3 - Loss per Share

Basic earnings per share includes no dilution and is computed by dividing earnings available to common stockholders by the weighted average number of common shares outstanding for the period. Dilutive earnings per share reflect the potential dilution of securities that could occur through the effect of common shares issuable upon the exercise of stock options, warrants and convertible securities. Basic net loss per share equaled the diluted loss per share for the three months ended March 31, 2016 and 2015, since the effect of shares potentially issuable upon the exercise or conversion was anti-dilutive. Equity instruments that may dilute earnings per share in the future are listed in Note 6 below. For the three months ended March 31, 2016 and 2015, 689,184,483 and 23,960,789 shares, respectively, issuable upon the conversion of convertible debt were not included in the computation of diluted net loss because their inclusion would be anti-dilutive

The following table sets forth the computation of earnings per share:

Three Months Ended March 31, 2016 Three Months Ended March 31, 2015

Edgar Filing: Bergio International, Inc. - Form 10-Q

Net income (loss)	\$ (89,093)	\$ (2,622)
Weighted-average common shares outstanding	84,071,440	8,269,847
Basic net income (loss) per share	\$ (0.00)	\$ (0.00)
Diluted net income (loss) per share		
computation:		
Net income (loss)	\$ (89,093)	\$ (2,622)

Incremental shares attributable to the shares		
issuable upon conversion of convertible debt		7
Total adjusted weighted-average shares	84,071,440	8,269,847

84,071,440

Diluted net income (loss) per share \$ (0.00) \$

Note 4 - New Authoritative Accounting Guidance

Basic net income (loss) per share computation:

Weighted-average common shares outstanding

In March 2016, the Financial Accounting Standards Board (FASB) issued Accounting Standards Update (ASU) 2016-09 ("Improvements to Employee Share-Based Payment Accounting") which simplifies several aspects of accounting for share-based payment transactions including the income tax consequences, classification of awards as either equity or liabilities, and classification on the statement of cash flows. The new standard is effective for fiscal years beginning after December 15, 2016 and interim periods within those fiscal years with early adoption permitted. We are evaluating the impact that the adoption of this standard will have on our consolidated financial statements.

8,269,847

BERGIO INTERNATIONAL, INC.

Notes to Consolidated Financial Statements (unaudited)

Note 4 - New Authoritative Accounting Guidance (continued)

In February 2016, the FASB issued ASU 2016-02 ("Leases"), which introduces the recognition of lease assets and lease liabilities by lessees for those leases classified as operating leases under previous guidance. The new standard establishes a right-of-use ("ROU") model that requires a lessee to record an ROU asset and a lease liability on the balance sheet for all leases with terms longer than 12 months. The new standard is effective for fiscal years beginning after December 15, 2018 and interim periods within those fiscal years with early adoption permitted. We are evaluating the impact that the adoption of this standard will have on our consolidated financial statements.

In January 2016, the FASB issued ASU No. 2016-01 (ASC Subtopic 825-10), Financial Instruments- Overall Recognition and Measurement of Financial Assets and Financial Liabilities. The amendments in this ASU require entities to measure all investments in equity securities at fair value with changes recognized through net income. This requirement does not apply to investments that qualify for the equity method of accounting, to those that result in consolidation of the investee, or for which the entity meets a practicability exception to fair value measurement. Additionally, the amendments eliminate certain disclosure requirements related to financial instruments measured at amortized cost and add disclosures related to the measurement categories of financial assets and financial liabilities. The amendments in this ASU are effective for fiscal years beginning after December 15, 2017, including interim periods within those fiscal years. Early adoption is permitted for only certain portions of the ASU. The Company is in the process of assessing the impact, if any, on its consolidated financial statements.

In November 2015, the FASB issued ASU 2015-17 (ASC Topic 740), Income Taxes Balance Sheet Classification of Deferred Taxes. The amendments in this update are effective for fiscal years beginning after December 15, 2016, including interim periods within those fiscal years. Early adoption is permitted by all entities as of the beginning of an interim or annual reporting period. The Company is in the process of assessing the impact, if any, on its consolidated financial statements.

In September 2015, the FASB issued ASU 2015-16 (ASC Topic 805), Business Combinations Simplifying the Accounting for Measurement-Period Adjustments. The amendments in this update require that an acquirer recognize measurement period adjustments in the period in which the adjustments are determined. The income effects of such measurement period adjustments are to be recorded in the same period s financial statements but calculated as if the accounting had been completed as of the acquisition date. The impact of measurement period adjustments to earnings that relate to prior period financial statements are to be presented separately on the income statement or disclosed by line item. The amendments in this update are for fiscal years, including interim periods within those fiscal years, beginning after December 15, 2015. Early adoption is permitted for public business entities for reporting periods for which financial statements have not yet been issued. The adoption of this new guidance is not expected to have a

material impact on the Company s consolidated financial statements and disclosures.

In August 2015, the FASB issued ASU No. 2015-15, Presentation and Subsequent Measurement of Debt Issuance Costs with Line-of-Credit Arrangements (ASU 2015-15). The previous guidance in ASU 2015-03, as defined below, did not address the presentation or subsequent measurement of debt issuance costs related to line-of-credit arrangements. Given the absence of authoritative guidance within ASU 2015-03, the SEC staff would not object to an entity deferring and presenting debt issuance costs as an asset and subsequently amortizing the deferred debt issuance costs ratably over the term of the line-of-credit arrangement, regardless of whether there are any outstanding borrowings on the line-of-credit arrangement. ASU 2015-15 is effective for public entities for fiscal years, and interim periods within those fiscal years, beginning after December 15, 2015. Early adoption is permitted and entities shall apply the guidance retrospectively to all prior year periods presented. The Company is in the process of assessing the effects of the application of the new guidance.

BERGIO INTERNATIONAL, INC.

Notes to Consolidated Financial Statements (unaudited)

Note 4 - New Authoritative Accounting Guidance (continued)

In April 2015, the FASB issued ASU No. 2015-03, Simplifying the Presentation of Debt Issuance Costs (ASU 2015-03). To simplify presentation of debt issuance costs, ASU 2015-03 requires that debt issuance costs be presented in the balance sheet as a direct deduction from the carrying amount of the debt liability, consistent with debt discounts. ASU 2015-03 is effective for public entities for fiscal years, and interim periods within those fiscal years, beginning after December 15, 2015. Early adoption is permitted and entities shall apply the guidance retrospectively to all prior year periods presented. The Company is in the process of assessing the effects of the application of the new guidance.

In May 2014, the FASB issued ASU 2014-09 that introduces a new five-step revenue recognition model in which an entity should recognize revenue to depict the transfer of promised goods or services to customers in an amount that reflects the consideration to which the entity expects to be entitled in exchange for those goods or services. This ASU also requires disclosures sufficient to enable users to understand the nature, amount, timing, and uncertainty of revenue and cash flows arising from contracts with customers, including qualitative and quantitative disclosures about contracts with customers, significant judgments and changes in judgments, and assets recognized from the costs to obtain or fulfill a contract. This standard is effective for fiscal years beginning after December 15, 2017, including interim periods within that reporting period. The Company is currently evaluating the new guidance to determine the impact, if any, it will have on its consolidated financial statements.

In August 2014, the FASB issued ASU 2014-15, Presentation of Financial Statements - Going Concern , which requires management to evaluate whether conditions or events raise substantial doubt about the entity s ability to continue as a going concern and, if so, to provide related footnote disclosures. The guidance is effective for annual or interim reporting periods beginning on or after December 15, 2016. Early adoption is permitted. The Company does not expect the adoption of this ASU to have a material impact on the Company s consolidated Financial Statements.

In July 2015, the FASB issued ASU 2015-11, Simplifying the Measurement of Inventory . This ASU applies to inventory that is measured using first-in, first-out (FIFO) or average cost. Under the updated guidance, an entity should measure inventory that is within scope at the lower of cost and net realizable value, which is the estimated selling prices in the ordinary course of business, less reasonably predicable costs of completion, disposal and transportation. Subsequent measurement is unchanged for inventory that is measured using last-in, last-out (LILO). This ASU is effective for annual and interim periods beginning after December 15, 2016, and should be applied prospectively with early adoption permitted at the beginning of an interim and annual reporting period. We are currently evaluating the impact of adopting ASU 2015-11 on our consolidated financial statements and related disclosures.

No other recently issued accounting pronouncements had or are expected to have a material impact on the Company s condensed consolidated financial statements.

Note 5 - Bank Lines of Credit

A summary of the Company s credit facilities is as follows:

	rch 31, 016	December 2015	,
Various unsecured Credit Cards, minimum payment of principal and			
interest are due monthly at the credit card s annual interest rate. March			
31, 2016 and December 31, 2015, the interest rates ranged from 3.99%			
to 52.9%.	\$ 349,163	\$	340,622
Current maturities included in current liabilities	\$ 349,163	\$	340,622

The Company s CEO also serves as a guarantor of the Company s debt.

Notes to Consolidated Financial Statements (unaudited)

Note 6 - Convertible Debt

Fife, Typenex and Iliad

In December 2012, the Company entered into a \$325,000 convertible note with Fife consisting of three tranches to be drawn down with the first tranche totaling \$125,000, including \$25,000 in loan costs and an additional two tranches totaling \$200,000. The note bears a 5% annual interest rate and matures eighteen months from the date of issuance. The note is convertible into common shares of the Company based on 70% of the average of the three lowest closing prices of the common stock for the proceeding 15 consecutive trading days immediately prior to the conversion. During 2013, the conversion price was fixed at \$0.005 per share. As of December 31, 2012, the Company only drew down the first tranche totaling \$125,000. On February 11, 2013, April 5, 2013, April 23, 2013, and July 1, 2013, the Company drew down an additional \$250,000.

On June 5, 2014, the Company, Fife, Typenex and Iliad Research and Trading, LLP (Iliad) entered into an Assignment and Assumption Agreement and Note Purchase Agreement (the Note Purchase Agreement) whereby Iliad acquired all of Fife s and Typenex s right, title, obligations and interest in, to and arising under the Company Notes (as defined in the Note Purchase Agreement) and the Note Purchase Documents (as defined in the Note Purchase Agreement).

On October 17, 2014, the Company entered into a financing arrangement with Iliad to provide additional financing in the amount of up to \$450,000 through the issuance of a Secured Convertible Promissory Note (the Note). The Company agreed to cover Iliad s legal, accounting and other related fees in the amount of \$5,000, which is included in the principal balance of the Note. The Note will accrue interest at the rate of 8% per annum until the Note is paid in full. Monies are to be drawn in eight tranches with the initial tranche in the amount of \$105,000, and the remaining balance of \$350,000 in 7 tranches of \$50,000 each. The Company drew down the initial tranche on October 17, 2014. The Note has a maturity date of July 17, 2016.

Beginning six months after October 17, 2014 and on the same day each month thereafter, the Company shall make an installment payment, based upon the unpaid balance. At the option of the Company, payments may be made in cash or by converting the installment amount into shares of the Company s common stock. The conversion price is equal to the lesser of (i) \$0.0005 per share and (ii) 67.5% of the average of the three lowest closing bid prices in the 15 trading

days immediately preceding the conversion. The Company has the right to prepay the Note at 135% of the outstanding balance at the time of prepayment. There were no conversions during the three months ended March 31, 2016. The outstanding balance at March 31, 2016 and December 31, 2015 was \$100,000, respectively, with accrued interest of \$11,894 and \$10,630 at March 31, 2016 and December 31, 2015, respectively.

Third Party Note

In November 2014, the Company converted a portion of its outstanding accounts payable for legal services to a third party into two convertible promissory notes in the aggregate amount of \$63,275. These are demand notes and accrue interest at the rate of 10% on the outstanding balance. The notes are convertible into shares of the Company's common stock based on 65% of the average ten trading days closing bid price during the preceding ten consecutive trading days immediately prior to the conversion. During the three months ended March 31, 2016, principal of \$4,463 was converted into 30,498,731 shares of common stock. The outstanding balances at March 31, 2016 and December 31, 2015 were \$44,760 and \$49,133, respectively, with accrued interest of \$5,437 and \$4,249 at March 31, 2016 and December 31, 2015, respectively.

On April 7, 2015, the convertible promissory note and accrued interest was assigned to Carebourn Capital L.P. (Carebourn Capital). All terms and conditions remained the same, except that notes are convertible into shares of the Company s common stock equal to 50% of the average ten trading days closing bid price during the preceding ten consecutive trading days immediately prior to the conversion.

11

BERGIO INTERNATIONAL, INC.

Notes to Consolidated Financial Statements (unaudited)

Note 6 - Convertible Debt (continued)

KBM Worldwide

On February 4, 2015, the Company entered into an 8% convertible note in the amount of \$54,000 with KBM Worldwide, Inc. (KBM Worldwide). The principal and accrued interest is payable on or before November 6, 2015. At the option of the Company, but not before six months from the date of issuance, the holder may elect to convert all or part of such note into the Company s common stock. The note is convertible into shares of the Company s common stock at a price of 60% of the average of the three lowest trading prices during the 10 days prior to the date of conversion or \$0.00009, whichever is greater. There were no conversions during the three months ended March 31, 2016. The outstanding balance at March 31, 2016 and December 31, 2015 was \$41,260 with accrued interest of \$4,419 and \$3,584 at March 31, 2016 and December 31, 2015, respectively.

Vis Vires Group, Inc.

On March 11, 2015, the Company entered into an 8% convertible note in the amount of \$38,000 with Vis Vires Group, Inc. (Vis Vires). The principal and accrued interest is payable on or before November 6, 2015. At the option of the Company, but not before six months from the date of issuance, the holder may elect to convert all or part of the convertible into the Company s common stock. The note is convertible into shares of the Company s common stock at a price equal to 60% of the average of the three lowest trading prices during the 10 days prior to the date of conversion or \$0.00009, whichever is greater. There were no conversions during the three months ended March 31, 2016. The outstanding balance at March 31, 2016 and December 31, 2015 was \$38,000 with accrued interest of \$4,419 and \$3,584 at March 31, 2016 and December 31, 2015, respectively.

On April 30, 2015, the Company entered into an 8% convertible note in the amount of \$33,000 with Vis Vires. The principal and accrued interest is payable on or before November 6, 2015. At the option of the Company, but not before six months from the date of issuance, the holder may elect to convert all or part of the convertible into the Company s common stock. The note is convertible into shares of the Company s common stock at a price equal to 60% of the average of the three lowest trading prices during the 10 days prior to the date of conversion or \$0.00009, whichever is greater. There were no conversions during the three months ended March 31, 2016. The outstanding balance at March 31, 2016 and December 31, 2015 was \$33,000.

LG Capital Funding, LLC

On May 4, 2015, the Company entered into an 8% convertible note in the amount of \$36,750 with LG Capital Funding, LLC (LG Capital). The principal and accrued interest is payable on or before May 4, 2016. The holder, at its option, may elect to convert all or part of the convertible into the Company s common stock. The note is convertible into shares of the Company s common stock at a price equal to 60% of the lowest trading prices during the 20 days prior to the date of conversion. There were no conversions during the three months ended March 31, 2016. The outstanding balance at March 31, 2016 and December 31, 2015 was \$36,440 with accrued interest of \$2,705 and \$1,968 at March 31, 2016 and December 31, 2015, respectively.

JMJ Financial

On April 15 2015, the Company entered into a \$250,000 convertible note with JMJ Financial. The consideration was \$225,000 and \$25,000 original issue discount. The principal and accrued interest is payable on or before May 4, 2016. On April 15, 2015, the Company borrowed \$25,000 of this amount. The holder, at its option, may elect to convert all or part of the convertible into the Company s common stock. The note is convertible into shares of the Company s common stock at a price equal to the lesser of \$0.018 per share or 60% of the lowest trading price during the 25 days prior to the date of conversion. There were no conversions during the three months ended March 31, 2016. The outstanding balance at March 31, 2016 and December 31, 2015 was \$27,778 with accrued interest of \$2,063 and \$1,501 at March 31, 2016 and December 31, 2015, respectively.

12

Notes to Consolidated Financial Statements (unaudited)

Note 6 - Convertible Debt (continued)

As of March 31, 2016 and December 31, 2015, total convertible debt was \$643,891 and \$644,592, respectively, net of debt discount of \$5,727 and \$9,489, respectively.

Note 7 - Derivative Liability

The Company accounts for the fair value of the conversion features of its convertible debt in accordance with ASC Topic No. 815-15 Derivatives and Hedging; Embedded Derivatives (Topic No. 815-15). Topic No. 815-15 requires the Company to bifurcate and separately account for the conversion features as an embedded derivative contained in the Company s convertible debt. The Company is required to carry the embedded derivative on its balance sheet at fair value and account for any unrealized change in fair value as a component of results of operations. The Company values the embedded derivatives using the Black-Scholes pricing model. Amortization of debt discount amounted to \$3,762 and \$15,819 for the three months ended March 31, 2016 and 2015, respectively. The derivative liability is revalued each reporting period using the Black-Scholes model. As of March 31, 2016 and December 31, 2015, the derivative liability was \$157,993 and \$189,019, respectively.

The Black-Scholes model utilized the following inputs to value the derivative liability at the date of issuance of the convertible note at March 31, 2016:

Stock Price - The stock price was based closing price of the Company s stock as of the valuation date, which was \$0.0003 at March 31, 2016.

Variable Conversion Prices - The conversion price was based on: (i) 50% of the average closing bid price during the preceding ten consecutive trading days immediately prior to the conversion at March 31, 2016 for Carebourn Capital; (ii) 60% of the lowest trading prices during the 20 days prior to the date of conversion at March 31,2016 for LG Capital; (iii) the lower of \$0.018 per share or 60% of the lowest trading price during the 25 days prior to the date of conversion at March 31, 2016 for JMJ Financial.

Time to Maturity - The time to maturity was determined based on the length of time between the valuation date and the maturity of the debt. Time to maturity ranged from 34 to 380 days at March 31, 2016.

Risk Free Rate - The risk free rate was based on the Treasury Note rate as of the valuation dates with a term commensurate with the remaining term of the debt. The risk free rate at March 31, 2016 ranged from 0.21% to 0.59%, based on the term of the note.

Volatility - The volatility was based on the historical volatility of the Company. The average volatility was 410.57% at March 31, 2016.

Note 8 - Related Party Transactions

The Company receives periodic advances from its principal executive officer based upon the Company s cash flow needs. At March 31, 2016 and December 31, 2015, \$246,866 and \$253,073, respectively, was due to the principal executive officer, including accrued interest. Interest expense is accrued at an average annual market rate of interest which was 3.15% at March 31, 2016 and December 31, 2015, respectively. Interest expense associated with this loan was \$3,915 and \$2,707 for the three months ended March 31, 2016 and 2015, respectively. No terms for repayment have been established. As a result, the amount is classified as a Current Liability.

Notes to Consolidated Financial Statements (unaudited)

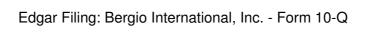
Note 8 - Related Party Transactions (continued)

Effective September 1, 2011, the Company and CEO entered into an Amended and Restated Employment Agreement (the Amended Agreement) which primarily retains the term and compensation of the original agreement. The Amended Agreement, however, removes the section which previously provided for the issuance of Company common stock to the CEO, from time to time, when the Company is unable to pay the CEO the full amount of his Base Salary (as defined in the Amended Agreement) which would allow the CEO to maintain a fifty-one percent (51%) share of the Company s outstanding common stock. However, the CEO does have the right to request all or a portion of his unpaid Base Salary be paid with the Company s restricted common stock. In addition, the Amended Agreement provides for the issuance of 51 shares of newly authorized Series A Preferred Stock to be issued to the CEO. As defined in the Certificate of Designations, Preferences and Rights of the Series A Preferred Stock, each share of Series A Preferred Stock has voting rights such that the holder of 51 shares of Series A Preferred Stock will effectively maintain majority voting control of the Company. Effective November 3, 2011, the CEO notified the Company that for the one year period, retroactive from April 1, 2011, through December 31, 2012, he would reduce his Base Salary to \$100,000. The reduction in base compensation was subsequently extended to December 31, 2013. The CEO is currently deferring a portion of his salary to conserve cash. Deferred wages due to the CEO amounted to \$322,059 and \$280,659 for the periods ended March 31, 2016 and December 31, 2015, respectively.

The Company is in process of extending this agreement.

Note 9 - Litigation

We are currently not involved in any litigation that we believe could have a material adverse effect on our financial condition or results of operations. There is no action, suit, proceeding, inquiry or investigation before or by any court, public board, government agency, self-regulatory organization or body pending or, to the knowledge of the executive officers of our company or any of our subsidiaries, threatened against or affecting our company, our common stock, any of our subsidiaries or of our companies or our subsidiaries officers or directors in their capacities as such, in which an adverse decision could have a material adverse effect.



Item 2. Management s Discussion and Analysis of Financial Condition and Results of Operations

Forward Looking Statements

This quarterly report on Form 10-Q and other reports (collectively, the Filings) filed by Bergio International, Inc. (Bergio or the Company) from time to time with the U.S. Securities and Exchange Commission (the SEC) contain o may contain forward-looking statements and information that are based upon beliefs of, and information currently available to, the Company s management as well as estimates and assumptions made by Company s management. Readers are cautioned not to place undue reliance on these forward-looking statements, which are only predictions and speak only as of the date hereof. When used in the Filings, the words anticipate, believe, estimate, plan, or the negative of these terms and similar expressions as they relate to the Company or the Company s management identify forward-looking statements. Such statements reflect the current view of the Company with respect to future events and are subject to risks, uncertainties, assumptions, and other factors, including the risks contained in the Risk Factors section of the Company's Annual Report on Form 10-K for the fiscal year ended December 31, 2015, filed with the SEC on March 30, 2016, relating to the Company s industry, the Company s operations and results of operations, and any businesses that the Company may acquire. Should one or more of these risks or uncertainties materialize, or should the underlying assumptions prove incorrect, actual results may differ significantly from those anticipated, believed, estimated, expected, intended, or planned.

Although the Company believes that the expectations reflected in the forward-looking statements are reasonable, the Company cannot guarantee future results, levels of activity, performance, or achievements. Except as required by applicable law, including the securities laws of the United States, the Company does not intend to update any of the forward-looking statements to conform these statements to actual results.

Our financial statements are prepared in accordance with accounting principles generally accepted in the United States (GAAP). These accounting principles require us to make certain estimates, judgments and assumptions. We believe that the estimates, judgments and assumptions upon which we rely are reasonable based upon information available to us at the time that these estimates, judgments and assumptions are made. These estimates, judgments and assumptions can affect the reported amounts of assets and liabilities as of the date of the financial statements as well as the reported amounts of revenues and expenses during the periods presented. Our financial statements would be affected to the extent there are material differences between these estimates and actual results. In many cases, the accounting treatment of a particular transaction is specifically dictated by GAAP and does not require management s judgment in its application. There are also areas in which management s judgment in selecting any available alternative would not produce a materially different result. The following discussion should be read in conjunction with our consolidated financial statements and notes thereto appearing elsewhere in this report.

Plan of Operation

We concentrate our business on boutique, upscale jewelry stores. We currently sell our jewelry to approximately 50 independent jewelry retailers across the United States. We have spent over \$3 million in branding the Bergio name through tradeshows, trade advertising, national advertising and billboard advertising since launching the line in 1995. As of October 1, 2014, the Company ceased operations in Russia due to the economic, currency and political condition in Russia. The Company intends to concentrate on its domestic operations. Our products consist of a wide range of unique styles and designs made from precious metals such as, gold, platinum, and Karat gold, as well as diamonds and other precious stones. We currently design and produce approximately 100 to 150 product styles. Current retail prices for our products range from \$400 to \$200,000. We have manufacturing control over our line as a result of having a manufacturing facility in New Jersey as well as subcontracts with facilities located in Italy.

It is our intention to establish Bergio as a holding company for the purpose of acquiring established jewelry design and manufacturing firms who possess branded product lines. Branded product lines are products and/or collections whereby the jewelry manufacturers have established their products within the industry through advertising in consumer and trade magazines as well as possibly obtaining federally registered trademarks of their products and collections. This is in line with our strategy and belief that a brand name can create an association with innovation, design and quality which helps add value to the individual products as well as facilitate the introduction of new products.

We intend to acquire design and manufacturing firms throughout the United States and Europe. We intend to locate potential candidates through our relationships in the industry. However, as of the date of this report, we do not have any binding agreements with any potential acquisition candidates.

Crown Luxe, Inc. was incorporated in the State of Delaware on March 5, 2014 in order to operate the Company s first retail store located in Bergen County, New Jersey, which opened in the fourth quarter of 2014. We intend to provide another area for growth by establishing a retail outlet for the Company s products.

On June 1, 2015, the Company acquired a 51% interest in R.S. Fisher, Inc., a Delaware corporation (R.S. Fisher), in exchange for funding the company s operations. The minority shareholder contributed jewelry molds and inventory valued at \$349,292.

Our future operations are contingent upon increasing revenues and raising capital for on-going operations and expansion of our product lines. Because we have a limited operating history, you may have difficulty evaluating our business and future prospects.

Results of Operations

	Three Months Ended March 31, 2016		Three Months Ended March 31, 2015				
					Dollar Increase (Decrease)		Percent Increase (Decrease)
Sales, net	\$	255,130	\$	264,136	\$	(9,006)	(3.4%)
Gross Profit	\$	109,896	\$	155,489	\$	(45,593)	(29.3%)
Gross Profit as a % of Sales		43.1%		58.9%			

Sales

Net sales for the three months ended March 31, 2016 decreased \$9,006 (3.4%) to \$255,130, as compared to \$264,136 for the three months ended March 31, 2015. This modest decrease is attributed to a slight decline in wholesale and retail sales offset partially by an increase in sales associated with R.S. Fisher. The Company intends to concentrate on its domestic operations and explore additional opportunities to expand its business.

Typically, revenues experience significant seasonal volatility in the jewelry industry. The first two quarters of any
given year typically represent approximately 25%-35% of total year revenues, based on historic results. The holiday
buying season during the last two quarters of every year typically account for the remainder of annual sales. This year
there has been a general slowdown in the market.

Gross Profit

Gross profit for the three months ended March 31, 2016 decreased \$45,593 (29.3%) to \$109,896 as compared to \$155,489 for the three months ended March 31, 2015. This decrease in gross profit is primarily attributed to selling product at lower margins. For the three months ended March 31, 2016, our gross profit as a percentage of sales was 43.1% as compared to a gross profit as a percentage of sales of 58.9% for the three months ended March 31, 2015.

Selling, General and Administrative Expenses

Total selling, general and administrative expenses increased \$64,325 (42.3%) for the three months ended March 31, 2016 to \$216,567, as compared to \$152,242 for the three months ended March 31, 2015 primarily as a result of expenses associated with the RS Fisher operations.

Loss from Operations

As a result of the above, we had a loss from operations of \$106,671 for the three months ended March 31, 2016 as compared to income from operations of \$3,247 for the three months ended March 31, 2015.

16

Other Income (Expense)

For the three months ended March 31, 2016, the Company had Other Expense of \$6,911 as compared to Other Expense of \$5,969 for the three months ended March 31, 2015. This increase in Other Expense is primarily attributed to an increase in interest expense offset partially by a decrease in the amortization of debt discount.

Net Income (Loss)

As a result of the above, we had a net loss of \$113,582 for the three months ended March 31, 2016 as compared to a net loss of \$2,622 for the three months ended March 31, 2015

Liquidity and Capital Resources

The following table summarizes working capital at March 31, 2016, compared to December 31, 2015:

					Increase/		
	March 31, 2016		December	31, 2015	(Decrease)		
Current Assets	\$	1,454,086	\$	1,470,769	\$	(16,683)	
Current Liabilities	\$	1,919,944	\$	1,856,884	\$	(63,060)	
Working Capital	\$	(465,858)	\$	(386,115)	\$	(79,743)	

Over the next twelve months we believe that our existing capital combined with cash from operations as well loans from the Company s Chief Executive Officer will be sufficient to sustain our current operations. Our Chief Executive Officer has agreed to continue, from time to time as needed, to advance funds under similar terms as his current advances. It is anticipated that we will need to sell additional equity and/or debt securities in the event we locate potential mergers and/or acquisitions or require additional capital for our plan to establish retail stores.

Our working capital decreased \$79,743 primarily due to an increase in accounts payable and accrued liabilities.

During the three months ended March 31, 2016, the Company had a net decrease in cash of \$2,983. The Company s principal sources and uses of funds were as follows:

Cash used in operating activities. For the three months ended March 31, 2016, the Company used \$3,477 in cash for operations as compared to \$144,680 in cash for the three months ended March 31, 2015. This decrease in cash used in operations is primarily attributed to change in accounts receivable.

Cash used in investing activities. Net cash used in investing activities was \$1,750 for the three months ended March 31, 2016 as compared to \$17,885 for the three months ended March 31, 2015, due to lower number of purchases of equipment.

Cash provided by financing activities. Net cash provided by financing activities for the three months ended March 31, 2016 was \$2,334 as compared to \$214,771 for the three months ended March 31, 2015. This decrease is primarily the result of the Company not obtaining financing from third parties during the period ended March 31, 2016.

Our indebtedness is comprised of various bank credit lines, convertible debt, advances from a stockholder/officer and credit cards intended to provide capital for the ongoing manufacturing of our jewelry line, in advance of receipt of the payment from our retail distributors.

Bank Lines of Credit and Notes Payable

We have a number of various unsecured credit card obligations. These obligations require minimal monthly payments of interest and principal and as of March 31, 2016, have interest rates ranging from 3.99% to 52.9%. As of March 31, 2016, we have outstanding balances related to these obligations of \$349,163.

Convertible Debt

The Company enters into certain financing agreements for convertible debt. For the most part, the Company settles these obligations with the Company s common stock. As of March 31, 2016, the Company had outstanding convertible debt in the amount of \$643,891, net of debt discount in the amount of \$5,727.

Satisfaction of Our Cash Obligations for the Next 12 Months

A critical component of our operating plan impacting our continued existence is to efficiently manage the production of our jewelry lines and successfully develop new lines through our Company or through possible acquisitions and/or mergers. Our ability to obtain capital through additional equity and/or debt financing, and joint venture partnerships will also be important to our expansion plans. In the event we experience any significant problems assimilating acquired assets into our operations or cannot obtain the necessary capital to pursue our strategic plan, we may have to reduce the growth of our operations. This may materially impact our ability to increase revenue and continue our growth.

Over the next twelve months we believe that our existing capital combined with cash flow from operations and advances from our major stockholder will be sufficient to sustain our current operations. However, in the event we locate potential acquisitions and/or mergers we will most likely need to obtain additional funding through the sale of equity and/or debt securities. There can be no assurance that if additional funding is required we will be able to secure it on terms that are favorable to us or at all.

Research and Development

We are not anticipating significant research and development expenditures in the near future.

Expected Purchase or Sale of Plant and Significant Equipment

We do not anticipate the purchase or sale of any plant or significant equipment; as such items are not required by us at this time.

Significant Changes in the Number of Employees

We currently have three full-time employees and three part-time employees. Of our current employees, one is in sales and marketing, two are manufacturing and three hold administrative and executive positions. None of our employees are subject to any collective bargaining agreements. We do not anticipate a significant change in the number of full time employees over the next 12 months.

Off-Balance Sheet Arrangements

We do not have any off-balance sheet arrangements that have or are reasonably likely to have a current or future effect on our financial condition, results or operations, liquidity, capital expenditures or capital resources that is deemed material.

Critical Accounting Policies

The Company prepares its financial statements in accordance with GAAP. Preparing financial statements in accordance with GAAP requires the Company to make estimates and assumptions that affect the reported amounts of assets and liabilities and disclosures of contingent assets and liabilities as of the date of the financial statements and the reported amounts of revenue and expenses during the reported period.

Our critical accounting policies are described in Management s Discussion and Analysis of Financial Condition and Results of Operations included in our Annual Report on Form 10-K for the year ended December 31, 2015, as filed with the SEC on March 30, 2016 (the Annual Report). There have been no changes in our critical accounting policies. Our significant accounting policies are described in our notes to the 2015 consolidated financial statements included in our Annual Report.

18

Recently Issued Accounting Standards

In March 2016, the Financial Accounting Standards Board (FASB) issued Accounting Standards Update (ASU) 2016-09 ("Improvements to Employee Share-Based Payment Accounting") which simplifies several aspects of accounting for share-based payment transactions including the income tax consequences, classification of awards as either equity or liabilities, and classification on the statement of cash flows. The new standard is effective for fiscal years beginning after December 15, 2016 and interim periods within those fiscal years with early adoption permitted. We are evaluating the impact that the adoption of this standard will have on our consolidated financial statements.

In February 2016, the FASB issued ASU 2016-02 ("Leases"), which introduces the recognition of lease assets and lease liabilities by lessees for those leases classified as operating leases under previous guidance. The new standard establishes a right-of-use ("ROU") model that requires a lessee to record an ROU asset and a lease liability on the balance sheet for all leases with terms longer than 12 months. The new standard is effective for fiscal years beginning after December 15, 2018 and interim periods within those fiscal years with early adoption permitted. We are evaluating the impact that the adoption of this standard will have on our consolidated financial statements.

In January 2016, the FASB issued ASU No. 2016-01 (ASC Subtopic 825-10), Financial Instruments- Overall Recognition and Measurement of Financial Assets and Financial Liabilities. The amendments in this ASU require entities to measure all investments in equity securities at fair value with changes recognized through net income. This requirement does not apply to investments that qualify for the equity method of accounting, to those that result in consolidation of the investee, or for which the entity meets a practicability exception to fair value measurement. Additionally, the amendments eliminate certain disclosure requirements related to financial instruments measured at amortized cost and add disclosures related to the measurement categories of financial assets and financial liabilities. The amendments in this ASU are effective for fiscal years beginning after December 15, 2017, including interim periods within those fiscal years. Early adoption is permitted for only certain portions of the ASU. The Company is in the process of assessing the impact, if any, on its consolidated financial statements.

In November 2015, the FASB issued ASU 2015-17 (ASC Topic 740), Income Taxes Balance Sheet Classification of Deferred Taxes. The amendments in this update are effective for fiscal years beginning after December 15, 2016, including interim periods within those fiscal years. Early adoption is permitted by all entities as of the beginning of an interim or annual reporting period. The Company is in the process of assessing the impact, if any, on its consolidated financial statements.

In September 2015, the FASB issued ASU 2015-16 (ASC Topic 805), Business Combinations Simplifying the Accounting for Measurement-Period Adjustments. The amendments in this update require that an acquirer recognize measurement period adjustments in the period in which the adjustments are determined. The income effects of such measurement period adjustments are to be recorded in the same period s financial statements but calculated as if the accounting had been completed as of the acquisition date. The impact of measurement period adjustments to earnings that relate to prior period financial statements are to be presented separately on the income statement or disclosed by

Edgar Filing: Bergio International, Inc. - Form 10-Q

line item. The amendments in this update are for fiscal years, including interim periods within those fiscal years, beginning after December 15, 2015. Early adoption is permitted for public business entities for reporting periods for which financial statements have not yet been issued. The adoption of this new guidance is not expected to have a material impact on the Company s consolidated financial statements and disclosures.

In August 2015, the FASB issued ASU No. 2015-15, Presentation and Subsequent Measurement of Debt Issuance Costs with Line-of-Credit Arrangements (ASU 2015-15). The previous guidance in ASU 2015-03, as defined below, did not address the presentation or subsequent measurement of debt issuance costs related to line-of-credit arrangements. Given the absence of authoritative guidance within ASU 2015-03, the SEC staff would not object to an entity deferring and presenting debt issuance costs as an asset and subsequently amortizing the deferred debt issuance costs ratably over the term of the line-of-credit arrangement, regardless of whether there are any outstanding borrowings on the line-of-credit arrangement. ASU 2015-15 is effective for public entities for fiscal years, and interim periods within those fiscal years, beginning after December 15, 2015. Early adoption is permitted and entities shall apply the guidance retrospectively to all prior year periods presented. The Company is in the process of assessing the effects of the application of the new guidance.

In April 2015, the FASB issued ASU No. 2015-03, Simplifying the Presentation of Debt Issuance Costs (ASU 2015-03). To simplify presentation of debt issuance costs, ASU 2015-03 requires that debt issuance costs be presented in the balance sheet as a direct deduction from the carrying amount of the debt liability, consistent with debt discounts. ASU 2015-03 is effective for public entities for fiscal years, and interim periods within those fiscal years, beginning after December 15, 2015. Early adoption is permitted and entities shall apply the guidance retrospectively to all prior year periods presented. The Company is in the process of assessing the effects of the application of the new guidance.

In May 2014, the FASB issued ASU 2014-09 that introduces a new five-step revenue recognition model in which an entity should recognize revenue to depict the transfer of promised goods or services to customers in an amount that reflects the consideration to which the entity expects to be entitled in exchange for those goods or services. This ASU also requires disclosures sufficient to enable users to understand the nature, amount, timing, and uncertainty of revenue and cash flows arising from contracts with customers, including qualitative and quantitative disclosures about contracts with customers, significant judgments and changes in judgments, and assets recognized from the costs to obtain or fulfill a contract. This standard is effective for fiscal years beginning after December 15, 2017, including interim periods within that reporting period. The Company is currently evaluating the new guidance to determine the impact, if any, it will have on its consolidated financial statements.

In August 2014, the FASB issued ASU 2014-15, Presentation of Financial Statements - Going Concern , which requires management to evaluate whether conditions or events raise substantial doubt about the entity s ability to continue as a going concern and, if so, to provide related footnote disclosures. The guidance is effective for annual or interim reporting periods beginning on or after December 15, 2016. Early adoption is permitted. The Company does not expect the adoption of this ASU to have a material impact on the Company s consolidated Financial Statements.

In July 2015, the FASB issued ASU 2015-11, Simplifying the Measurement of Inventory . This ASU applies to inventory that is measured using first-in, first-out (FIFO) or average cost. Under the updated guidance, an entity should measure inventory that is within scope at the lower of cost and net realizable value, which is the estimated selling prices in the ordinary course of business, less reasonably predicable costs of completion, disposal and transportation. Subsequent measurement is unchanged for inventory that is measured using last-in, last-out (LILO). This ASU is effective for annual and interim periods beginning after December 15, 2016, and should be applied prospectively with early adoption permitted at the beginning of an interim and annual reporting period. We are currently evaluating the impact of adopting ASU 2015-11 on our consolidated financial statements and related disclosures.

No other recently issued accounting pronouncements had or are expected to have a material impact on the Company s condensed consolidated financial statements.

Item 3. Quantitative and Qualitative Disclosures about Market Risk

We do not hold any derivative instruments and do not engage in any hedging activities.

Item 4. Controls and Procedures

(a) Evaluation of Disclosure Controls and Procedures

We maintain disclosure controls and procedures designed to ensure that information required to be disclosed in the reports we file pursuant to the Securities Exchange Act of 1934, as amended (the Exchange Act) are recorded, processed, summarized and reported within the time periods specified in the rules and forms of the SEC, and that such information is accumulated and communicated to our Principal Executive Officer (PEO) and Principal Financial Officer (PFO), to allow timely decisions regarding required disclosure. In designing and evaluating the disclosure controls and procedures, management recognized that any controls and procedures, no matter how well designed and operated, can only provide a reasonable assurance of achieving the desired control objectives, and in reaching a reasonable level of assurance, management necessarily was required to apply its judgment in evaluating the cost-benefit relationship of possible controls and procedures. Management designed the disclosure controls and procedures to provide reasonable assurance of achieving the desired control objectives.

Edgar Filing: Bergio International, Inc. - Form 10-Q

We carried out an evaluation, under the supervision and with the participation of our management, including our PEO and PFO, of the effectiveness of the design and operation of our disclosure controls and procedures as of the end of the period covered by this Quarterly Report. Based upon that evaluation, the PEO and PFO concluded that the Company s disclosure controls and procedures were ineffective.

(b) Changes in Internal Control over Financial Reporting

There were no changes in our internal control over financial reporting, as defined in Rules 13a-15(f) and 15d-15(f) under the Exchange Act, during our most recently completed fiscal quarter that have materially affected, or are reasonably likely to materially affect, our internal control over financial reporting.

PART II - OTHER INFORMATION

Item 1. Legal Proceedings.

We are currently not involved in any litigation that we believe could have a material adverse effect on our financial condition or results of operations. There is no action, suit, proceeding, inquiry or investigation before or by any court, public board, government agency, self-regulatory organization or body pending or, to the knowledge of the executive officers of our company or any of our subsidiaries, threatened against or affecting our company, our common stock, any of our subsidiaries or of our companies or our subsidiaries officers or directors in their capacities as such, in which an adverse decision could have a material adverse effect.

Item 1A. Risk Factors.

We believe there are no changes that constitute material changes from the risk factors previously disclosed in our Annual Report on Form 10-K for the year ended December 31, 2015, filed with the SEC on March 30, 2016.

Item 2. Unregistered Sales of Equity Securities and Use of Proceeds.

During the three months ended March 31, 2016, we have issued the following securities which were not registered under the Securities Act. Unless otherwise indicated, all of the share issuances described below were made in reliance on the exemption from registration provided by Section 4(2) of the Securities Act for transactions not involving a public offering.

On January 7, 2016, we issued 3,091,396 shares of common stock valued at \$463 to Carebourn Capital L.P. (Carebourn Capital) for conversion of its convertible debt.

On January 8, 2016, we issued 3,091,396 shares of common stock valued at \$357 to Carebourn Capital for conversion of its convertible debt.

Edgar Filing: Bergio International, Inc. - Form 10-Q

On January 25, 2016, we issued 3,091,396 shares of common stock valued at \$479 to Carebourn Capital for conversion of its convertible debt.
On February 3, 2016, we issued 3,848,788 shares of common stock valued at \$654 to Carebourn Capital for conversion of its convertible debt.
On February 11, 2016, we issued 4,037,379 shares of common stock valued at \$646 to Carebourn Capital for conversion of its convertible debt.
On March 7, 2016, we issued 4,235,210 shares of common stock valued at \$635 to Carebourn Capital for conversion of its convertible debt.
On March 21, 2016, we issued 4,442,736 shares of common stock valued at \$600 to Carebourn Capital for conversion of its convertible debt.
On March 24, 2016, we issued 4,660,430 shares of common stock valued at \$629 to Carebourn Capital for conversion of its convertible debt.
Item 3. Defaults upon Senior Securities.
There has been no default in payment of principal, interest, sinking or purchase fund installment, or any other material default, with respect to any indebtedness of the Company.
Item 4. Mine Safety Disclosure.
Not applicable.

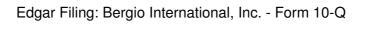
Item 5. Other Information.

Not applicable.

Item 6. Exhibits.

Exhibit No.	Description
31.1	Certification of Principal Executive Officer, pursuant to 18 U.S.C. 1350, as adopted pursuant to Section 302 of 2002*
31.2	Certification of Principal Financial Officer, pursuant to 18 U.S.C. 1350, as adopted pursuant to Section 302 of 2002*
32.1	Certification of Principal Executive Officer, pursuant to 18 U.S.C. 1350, as adopted pursuant to Section 906 of the Sarbanes-Oxley Act of 2002*
32.2	Certification of Principal Financial Officer, pursuant to 18 U.S.C. 1350, as adopted pursuant to Section 906 of the Sarbanes-Oxley Act of 2002*
101.INS	XBRL Instance Document *
101.SCH	XBRL Taxonomy Extension Schema *
101.CAL	XBRL Taxonomy Extension Calculation Linkbase *
101.DEF	XBRL Taxonomy Extension Definition Linkbase *
101.LAB	XBRL Taxonomy Extension Label Linkbase *
101.PRE	XBRL Taxonomy Extension Presentation Linkbase *

^{*} Filed herewith



SIGNATURES

In accordance with the requirements of the Exchange Act, the registrant caused this report to be signed on its behalf by the undersigned, thereunto duly authorized.

BERGIO INTERNATIONAL, INC.

Date: May 13, 2016 By: /s/ Berge Abajian

Name: Berge Abajian

Title: Chief Executive Officer (Principal Executive Officer)

(Principal Financial Officer)

(Principal Accounting Officer)